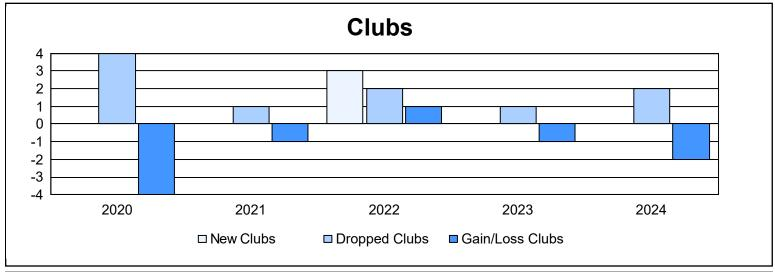
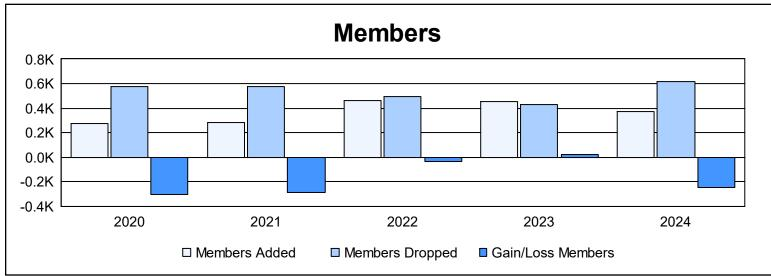
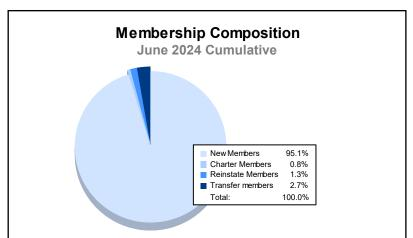
District 337 A

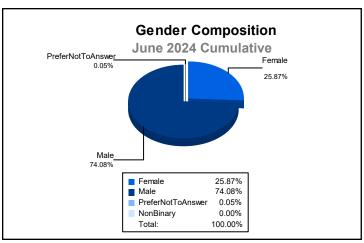
As of June 2024 Cumulative

Year	New Clubs	Dropped Clubs	Gain/ Loss Clubs	New Members	Charter Members	Reinstate Members	Transfer Members	Total Member Added	Total Members Dropped	Gain/ Loss Members
2019-2020	0	4	-4	269	2	1	6	278	578	-300
2020-2021	0	1	-1	263	3	7	13	286	572	-286
2021-2022	3	2	1	344	88	14	15	461	497	-36
2022-2023	0	1	-1	432	7	7	8	454	433	21
2023-2024	0	2	-2	353	3	5	10	371	615	-244
Average	1	2	-1	332	21	7	10	370	539	-169









MBR0065 Page 2 of 2 8/14/2024 5:22:45PM